730 Drive with 720RE pumphead



700 series cased pump

Features and benefits

- Colour display and intuitive menu structures provide visual status indication and minimal key presses
- Flow rates from 0.12 L/h (0.03 USGPH) to 2000 L/h (528 USGPH)
- 3,600:1 speed control range from 0.1 to 360 rpm in 0.1 rpm increments
- Keypad incorporates 3-level security PIN lock
- IP66 (NEMA 4X) cased pumps
- Dual voltage 115/230 V 50/60 Hz
- Remote Analogue/Digital, RS485, PROFIBUS®, PROFINET®, SCADA and EtherNet/IP™ control options











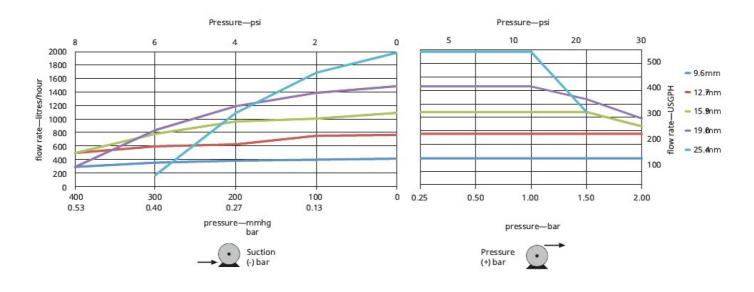




730 Drive with 720RE pumphead performance

720RE four-roller pumpheads for LoadSure elements — Tube bore and flow rates — L/h (USGPH)											
720DE cinalo	0.25 bar (3.6 psi)	0.5 bar (8 psi)		1 bar (15 psi)		1.5 bar (22 psi)		2 bar (30 psi)		
720RE single pumphead	Max speed (rpm)*	Max flow	Max speed (rpm)*	Max flow	Max speed (rpm)*		Max speed (rpm)*	Max flow	Max speed (rpm)*	Max flow	
9.6 mm (0.4")	360	420 (111)	360	420 (111)	360	420 (111)	360	420 (111)	360	420 (111)	
12.7 mm (0.5")	360	780 (206)	360	780 (206)	360	780 (206)	360	780 (206)	360	780 (206)	
15.9 mm (0.6")	360	1100 (291)	360	1100 (291)	360	1100 (291)	360	1100 (291)	300	900 (238)	
19.0 mm (0.7")	360	1500 (396)	360	1500 (396)	360	1500 (396)	300	1300 (343)	250	1000 (264)	
25.4 mm (1.0")	360	2000 (528)	360	2000 (528)	360	2000 (528)	200	1100 (291)			

^{*}The maximum speed is reduced at increased discharge pressures to ensure safe running of the pump



Technical specifications

	730 Drive with 720RE pumphead
Pumphead number of rollers	4
Pumphead number of channels	1
Max. flow rate	2000 L/h
Min. flow rate	0.12 L/h
Max. flow rate	528 USGPH
Min. flow rate	0.03 USGPH
Drive speed control ratio	3600:1
Drive speed	0.1 - 360 rpm
Operating temperature range	5 °C to 40 °C
Operating temperature range	40 °F to 104 °F
Weight	25 kg
Weight	55.1 lbs
Drive weight	18.5 kg
Drive weight	40.8 lbs
Control types	EtherNet/IP™, Profibus®, Profinet®, Remote Analogue/Digital, RS485, SCADA
Drive control options	BpN, DuN, DuS, EnN, PnN, SN, UN, US
Drive standards	CE, cETLus, C-Tick, IRAM, NSF/ANSI 61 (for Marprene tubing and loadsure elements)
Drive ingress protection	IP66, NEMA 4X
Drive humidity	(Non-condensing) 80 % up to 31 °C (88 °F) decreasing linearly to 50 % at 40 °C (104 °F)
Drive noise	85dB(A) at 1m
Max. altitude	2000 m
Drive power supply	100 V to 120 V/200 V to 240 V 1ph 50/60 Hz 350 VA
Compatible tubing bore size	9.6, 12.7, 15.9, 19, 25.4 mm
Compatible tubing wall thickness	4.8 mm

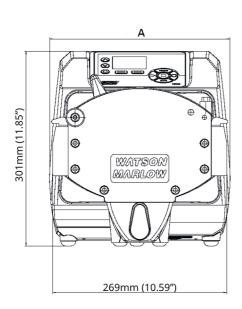
Materials of construction

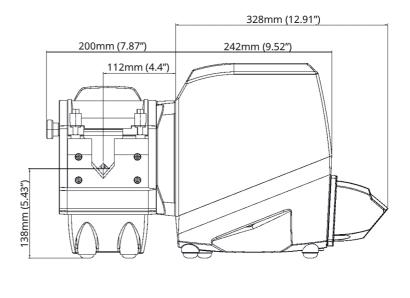
	730 Drive with 720RE pumphead						
Driveshaft	Stainless steel 440C						
Drive casework	Pressure die-cast aluminium LM24, Pressure die-cast aluminium LM6						
Drive casework coating	Alocrom pre-treatment, Exterior grade polyester powder coat						
Guide roller assembly	MoS2 filled Nylon 6 (Nylatron)						
Drive keypad/HMI	Polyester						
Pumphead front/back plates	Aluminium						
Drive rear blanking plate	Stainless steel 316						
Pumphead body assembly	Aluminium						
Pumphead roller assembly	MoS2 filled Nylon 6 (Nylatron)						
Pumphead rotor assembly	Aluminium, Stainless steel						
Pumphead track	Aluminium						
Spindles	Stainless steel						
Springs	Stainless steel						
Switch-plate	ABS PA-765						

Information listed covers the complete range.

For detailed specifications of individual models/components refer to user manual or contact WMFTS representative.

730 Drive with 720RE pumphead dimensions





	Dimension A
720RE	314 mm (12.4 ")

Control options

Flow Totaliser Sensor scaling

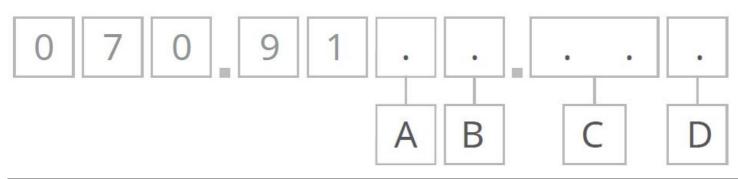
Dispensing (Network Control)

Key to pump drive models																			
730SN	730UN	730DuN		730BpN			73	730DuS			730	EnN		730PnN					
Standard IP66 / NEMA 4X	Universal IP66 / NEMA 4X	Digital Univ	ersal IP66 ,	Bus Pump	JS	Univer	sal SCAD A 4X	A / IP66		_	Universal SCADA / NEMA 4X			erNet/IP /			INET®) / IP66	
Manual control	112.001 01	1121101101		1. 00 /			J/ . 12.11.			12. 1	00 / 1121			111211			/		
Pump drives				730SN	730U	INI	7300	DuN	730	BpN	V	730US	1	/30Du	s -	730EnN		730P	nN
Intuitive keypad and colour display						/14	/ J	July	/ J	DPI	•	/ /		/30003		J		/30F1	
							√			<i>y</i>		√		<i>J</i>		V		√	
							- V		\ <u>\</u>		<i>y</i>			<i>J</i>		V		y	
					V		- V		'			<u>,</u>		7		'			
				7	V		√ √			√		-		<i>J</i>		J			
Guard switch detection	n			<i>y</i>	<i>-</i>	V				V		V		<i>J</i>		<i>y</i>		<i>y</i>	
Leak detection				1	· /	<i>J</i>		\ <u>\</u>			1		,		<i>y</i>		<i>J</i>		
Dipensing (Network Co	ontrol)				- I*-		+		- i			-		<u>'</u>					
Remote control	STICL OI)																	l	
									720	CNI	720118	7200.	NI 73	OD~N	720116	720D	c 720	EnN	7200
Pump drives	a lask datt	I munaga:	tels in	de eest	lan.		TI 45 24	1/1++	730	314	730UN	730Du	1N /3	0BpN	730US	/วงบน	3 /30	EnN	730P
Configurable start/stop		-					1L to 24	v)**	-	-		+	_		,	,			✓
Configurable start/stop		-				gic)			+	-	,	+,	-		/ /		+	++	
Direction change and a					L to 24 V)				+	-	✓	✓	-		,	,	+		-
Direction change and auto/manual toggle input (via 110 V industrial logic)									+	-	,	1	-		V	√ √	+		-
Remote operation of MemoDose (foot/hand-switch or logic input) Four configurable digital status outputs through 24 V, 30 W relays									+	-	·/	<i>y</i>	+		V	V	+		-
our configurable digit									-		v	-	+		v	J	-		\vdash
Remote pressure/flow		irougii i io v i	elays						_	\dashv		+	+		•	"	٠,		J
<u> </u>																			V
Analogue speed co	ontroi								.		I.								
Pump drives						- 1	730SN	730UI		BODL	0DuN 730BpN		73	OUS			0EnN	73	30PnN
Fully configurable inpu		nA .				_		V	✓						√				
Analogue outputs; 0-10				`		-		✓	✓			-			V			_	
Keypad/analogue inpu		ent of diaphra	igm pump	5)		-		+.	√						✓	_		_	
Tacho frequency outpu						-		✓	✓				_						
2x sensor inputs 4-20 n	nA or 0-1000Hz*															- V		V	
Security																			
Pump drives		730SN		0UN	730D	uN		730BpN	1						730E	nN	7.	30Pn1	V
3-level security PIN loc	k	✓			✓			✓						V			✓		
Network commun	ication																		
Pump drives			730SN	7300	JN	730	DuN	73	30BpN	pN 730US		US	730DuS		730	730EnN		730P n	ıΝ
RS485 network control						✓				730US 730Du 7 730US 730Cu 7 730US 730Cu									
Digital pump com	mands (Profibus	s / EtherNe	t/IP)																
Pump drives						730S	N 73	30UN	730D	uN	730	BpN	730	US :	730DuS	730	EnN	73	0PnN
PROFIBUS® DP V0																		-	
PROFINET® (CC-B & Ne	etload Class III)																	V	
EtherNet/IP™																v			
Communication speed:	s from 9.6 kbits/s u	p to 12000 kbi	ts/s																
Network speed: 10/100) Mbps - Full Duple	x Operation														1			
Network speed: 100 Mbps - Full Duplex Operation																		√	
Auto-detect bus speed											/	✓							
Speed set point											1	V				v		√	
Speed feedback									1		1		1			1		√	
Flow calibration function									İ		1					1		1	
Hours run									İ		1					1		1	
Revolution counter									İ		1					1		1	
eak detection									İ		1					1		1	
ow fluid level alarm									İ		1					1		1	
Diagnostic feedback									İ		1					✓		1	
Flow Totaliser	nu Totalicar						-		1				1					1.	

 $^{{\}tt *Range\ of\ 3rd\ party\ pressure/flow\ sensors\ supported-see\ compatible\ sensor\ list\ on\ www.wmftg.com/literature}$

 $[\]hbox{\tt **If you can't see the option you need, contact the engineered products team at WML to discuss}$

Product codes



A	В	С	D
Model	Ingress Protection	Pumphead	Plug options
3: S	N: IP66/ NEMA 4X	00: 720R	U: UK mains plug
4: U	S: SCADA IP66/ NEMA 4X ^{1,2}	E0: 720RE	E: EU mains plug
5: Du		X0: 720R/RX	A: American mains plug
6: Bp		EX: 720RE/RX	K: Australia mains plug
8: En			R: Argentina mains plug
9: Pn			C: Swiss mains plug
			D: India/ South Africa mains plug
			B: Brazilian mains plug

Notes:

1. U and Du models only

2. Only available with American mains plug

Disclaimer: All flow rates shown were obtained pumping water at 20 °C (68 °F) with zero suction and delivery heads. The information contained in this document is believed to be correct but Watson-Marlow Limited accepts no liability for any errors it contains and reserves the right to alter specifications without notice. It is the user's responsibility to ensure product suitability for use within their application. Watson-Marlow, LoadSure, Pumpsil, PureWeld XL, Bioprene, Marprene are registered trademarks of Watson-Marlow Limited. Tri-Clamp is a registered trademark of Alfa Laval Corporate AB. GORE and STA-PURE are registered trademarks of W.L. Gore and Associates. Please state the product code when ordering pumps and tubing.

wmfts.com/global



06 June 2024